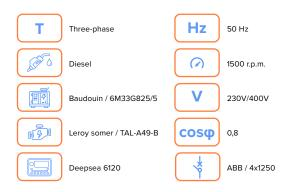
# ATP Baudouin - Leroy Somer Series

# 

Ð	<b>*</b> #	1	•
<b>A</b>		-	
			🖗 ATLANTIC POWEF

# ATP825-BDN/LS

#### **Main Features**



Standby Power (STP)	825 kVA	660 kW
Continuous Power (PRP)	750 kVA	600 kW
Continuous Power (COP)	- kVA	- kW

#### Soundproof

Length (L)	4700 mm	
Height (H)	2440 mm	
Width (W)	2050 mm	I I I I I I I I I I I I I I I I I I I
Weight	7432 kg	
Daily deposit	1270 L	WL
50Hz		
Sound pressure I	121.1 dB(A)	
Noise test performed at 100% of ESP power, at a distance of 1 m, with the engine without a radiator, without a cooling fan, and without a silencer.		

#### Installation in room

Exhaust System		50Hz	
	COP	PRP	STP
Max. Exhaust Temperature After Turbocharger (°C)	-	-	550
Exhaust Gas Flow (m <sup>3</sup> /min)	-	-	171,3
Heat Evacuated (kW)	-	-	-
Max. Exhaust Backpressure (mBar)		75	
Max. Bending Moment of the Exhaust Outlet Flange (Nm)	10		
Outlet Diameter (mm)	200		

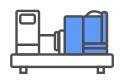
Ventilation System		50Hz	
	COP	PRP	STP
Recommended Airflow (m <sup>3</sup> /min)	-	-	51,5
Min. Intake Pipe Diameter (mm)			140
Intake Air Temperature Rise (°C)			≤5

Radiation Heat	50Hz		
	COP	PRP	STP
Total Heat Dissipation (kJ/s)	-	-	1115,4
Heat Radiated to the Environment (kJ/s)	-	-	173



## **Engine specifications**

General specifications	50 Hz
Model	6M33G825/5
Emissions	Not applicable
Performance Grade	G2
Operating Method	Four-stroke
Fuel Type	Diesel
Cooling System	Liquid (water + 50% antifreeze)
Aspiration System	Turbocharged and Aftercooled
Injection System	Direct
Number and Arrangement of Cylinders	V6
Displacement (L)	19,60
Cylinder Bore (mm)	150
Cylinder Stroke (mm)	185
Compression Ratio	15:1
Regulation	Electrónica
Rotational Speed	1500
Oil Capacity (L)	9,25
Gross Power COP (kWm)	-
Gross Power PRP (kWm)	659
Gross Power STP (kWm)	725
Coolant Capacity (L)	19
Net Power COP (kWm)	-
Net Power PRP (kWm)	-
Net Power STP (kWm)	-



Consumptions		50Hz		
Fuel consumption	Burden	lt/h	g/kWh	
STP	100%	174,8	202,5	
	100%	159,5	198,5	
PRP	75%	114,8	190,4	
РКР	50%	77,4	192,6	
	25%	42,8	213	
Fuel Consumption To	lerance	3%		
Reference conditions				
Temperature (°C)		25		
Atmospheric temperature (kPa)		100		
Capacity				
Coolant Capacity (L)		159		
Oil Capacity (total)		64		
Starting system				
Voltage (V)		24		
Power (kW)		8,5		
Battery (Ah)		80		

# **Alternator specifications**

General specifications	
Model	TAL-A49-B
Number of Phases	Three-phase
Protection	IP23
Insulation	н
Heating	Н
Waveform IEC = THF:	THF<2%
Waveform NEMA = TIF:	TIF<50
Coupling	Flex plate
Support	Monopalier



No-load waveform distortion	< 1,5%
Load waveform distortion	< 5%
Number of windings	6
Excitation (standard / option)	SHUNT / AREP+
AVR Model (standard / option)	R150 / R180
Voltage Regulation (standard / option)	± 0,8 % / ± 0,5 %

# **Starter Battery**

- <b>BB</b> -	Battery voltage	
+ -	Battery Capacity	
	Amount	
	Battery type	Maintenance-free, sealed lead-acid type

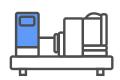
## Certifications





www.atlanticpowerenergy.com Copyright © 2021 Atlantic Power Energy - All rights reserved

#### **Control Panel**





Generator	DSE6110/20
Tension (F-F / F-N)	*/*
Intensity	*
Frequency	*
RMS values	*
Generator phase sequence	*
Generator ground current [1]	
Number of events registered	250
Integrated clock	*
PIN protection	*
kWh, kVAr, kVAh, kVArh, cos Ø	*
Synchronoscope (m)	*
Number of available departures [2]	6
Engine running hours	*
Alarm i ndication on LCD	*
Total number of LED indicators	*
No. of LED alarms	8
Acoustic alarm signaling	*
Programmer	*
Fuel level	*
Engine	DSE6110/20
Engine speed	*
Low oil pressure protection	*
Oil pressure reading [3]	
High engine temperature protection	*
Engine temperature reading[3]	
Battery voltage	*
Battery Intensification [4]	
Fuel consumption [5]	*
Low water level in radiator [6]	
Scheduled maintenance for engine	*
Communication	DSE6110/20
USB Type B Female Port (Max. 6m)	*
[7] USB Type A Female Port (n)	X
CAN port (Max. 40m)	*
PLC function	*

Grid	DSE6110/20
Tension (F-F / F-N)	*
Intensity [1]	X
Frequency	*
kVA,kW, cos Ø (a)	X
Network-group switching control	*
Protections and alarms	DSE6110/20
High/low battery voltage	Ģ
Battery charging alternator failure	Ģ
Stop failure	$\mathcal{Q} / \otimes$
Boot failure	₽/⊗
Low fuel level	$\mathcal{Q} / \otimes$
Overload	$Q/\otimes$
Ground fault	₽/⊗
Asymmetry between phases	$Q/\otimes$
Maintenance	₽/⊗
High/Low Generator Frequency	₽/⊗
Engine overspeed	$\bigcirc / \otimes$
Low engine speed	₽/⊗
Surge	$Q/\otimes$
Low voltage in generator	₽/⊗
ECU Alert (if applicable)	₽/⊗
Low oil pressure	₽/⊗
Low water I evel in radiator [f]	$Q/\otimes$
High engine temperature	₽/⊗
Fuel leak/theft	Q
Aplications	DSE6110/20
Automatic or manual start	*
Remote start by dry contact NA	*
Automatic due to network failure	*
Alternation with distributed time	X
Multi-generators in synchronism with load (Max 32 generators) (m)	X
Generator-grid i n synchronism and with load sharing (1 generator and 1 grid) (m)	X
Optional Expansions	DSE6110/20
DSE2130 (8 digital inputs)   I G-IOM (8 digital inputs/outputs + 4 analog inputs)I G-08 ( 8 ent. dig.)	*
DSE2157   I -RB8   G-06 (8 relay outputs)	*
DSE2548   IGL-RA15   - (expansion with 8 Additional LEDs	*
DSE2510/20 (mirror controller, max distance 1km)	*
Rules	
Working temperature	-30 -> 70°C
Protection index (when mounted with sealing gasket)	IP65
Maximum humidity level (for 48 h)	93% / 40°C



#### Legend

*	Available	[4]	Needs an additional ammeter
-	Optional	[5]	If the information is provided by the engine ECU
X	Not available	[6]	Requires an additional sensor
Q	Warning alarm	[7]	Need to include an additional IL-NT-S-USB module
⊗	Stop alarm	[8]	Need to include an additional IL-NT-RS232-485 module
[1]	Need an additional IT	[9]	DeepSea: Needs to include an additional DSE891 module/ComAp: Needs to include an additional IB-LITE module
[2]	Number of outputs available for standard configuration. Outputs do not include relays or additional wiring to terminals.	[10]	DeepSea: Needs to include an additional DSE890 module/ComAp: Needs to include an additional IL-NT-GPRS module
[3]	If the information is not provided by the engine ECU, an additional sensor needs to be included.	[11]	DeepSea: Needs to include an additional DSE892 module/ComAp: Needs to include an additional IB-LITE module

#### Emergency Standby Power (ESP)

Emergency standby power is the maximum power available to a variable load during a main power grid failure. The average load factor over 24 hours of operation must not exceed 70% of the motor's ESP rated power. Typical motor operating hours are 200 hours per year, with a maximum usage of 500 hours per year.

This includes an annual maximum of 25 hours per year at the ESP power rating. Overload capability is not permitted. The motor must not be used for sustained utility parallel applications.

#### Main Power (PRP)

Prime Power is the maximum power available for unlimited hours of use in a variable load application. The average load factor must not exceed 70% of the motor's PRP rating during any 24-hour period. A 10% overload capability is available; however, it is limited to 1 hour within each 12-hour period.

- 1. All ratings are based on operating conditions according to ISO 8528-1, ISO 3046, DIN6271. Performance tolerance ±5%.
- 2. Test conditions: 100 kPa, 25°C air inlet temperature, 30% relative humidity, with fuel density of 0.84 kg/L. Derating may be required for conditions outside these, contact factory for details.
- 3. Power output curves are based on engine operation with fuel system, water pump and lubricating oil pump; battery charging alternator, fan and optional equipment are not included.

